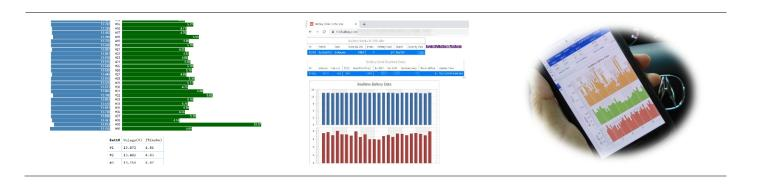
Sentry-2412

Advanced Battery Health Monitor
For Industrial Critical Backup Power Systems
UPS, Switch Gear, Emergency Lighting





Rev 3.2

Key Features

- Precise IR Internal Resistance/Conductance measurement is performed on each battery (or multi-cell) with advanced DC method, user selectable internal resistance or conductance data display. Sufficient precision for high capacity Lead Acid or Nickel Cadmium batteries while used for multi-cell monitoring.
- High Noise Immunity Provides for accurate/repeatable measurements on high ripple UPS/EPS systems.
- Compact Design All-in-one solid design.
 Permits convenient installation on top, inside of the battery cabinet, or inside of an additional enclosure.
- Easy to Install Simplified wiring: one wire per battery, plus three IR wires for one string. Easy to set for any number of cells for multi-cell applications. (For example, 87 x 1.2V NiCad, 21 channel with 4-cell and last channel 3-cell.)
- Reliable Solid State Scanning (rather than mechanical relay) provides the highest reliability for industrial applications.
- HMI Panel The plug and play touch panel (optional, handheld or panel mounting) displays battery data and alarms. Allows the technician to configure and calibrate without the need of a PC.
- Access Data/Alarms from Anywhere Firewall friendly communication, plug and
 play, simplified management over large
 number of sites from anywhere via internet
 or private network. Alarming through email
 or SMS.
- Supports Site/Building Management Systems - The system fully supports 3rd party SCADA or site management systems with Modbus-RTU, Modbus-TCP, API and hyperlink to real-time data.

Introduction

The **Sentry-2412** is an industrial grade battery health monitoring system designed for a wide range (100 to 350V) of UPS systems and utility switchgear DC applications. This compact unit combines superior data quality with a flexible and streamlined installation, which makes it suitable for server rooms, data centers, refineries, railroads, substations, as well as numerous other industrial applications.

Functions

Sentry-2412 is designed to automate recommended measurements in IEEE standards for VRLA and NiCad batteries to ensure safe operation, efficient battery maintenance, and optimal battery service life.

- Continously monitors Voltage, Current, Ambient and Pilot Temperatures to ensure batteries are in the correct float charging condition.
- 2) Detects thermal risk at early stage and generates alarm to prevent battery thermal runaway.
- 3) Online Internal Ohmic monitoring to detect battery premature or normal deterioration such as Dryout / Loss of Compression / Swelling and Expansion / Grid or Strap Corrosion / Loss of Active Material / Nagative Plate Discharge / and Other Capacity Losing Mechanisms.
- 4) Provides actionable data and graph via Web and/or PC software for weak battery identification, alarm handling, preventative battery service and battery replacement.
- 5) Enables user to efficiently manage large number of battery banks and sites nationwide or worldwide.

IEEE Standard Reference

IEEE-1188, IEEE Recommended Practice for Maintenance, Testing, and Replacement of Valve-Regulated Lead-Acid (VRLA) Batteries for Stationary Applications

IEEE-1106-2015, IEEE Recommended Practice for Installation,
Maintenance, Testing, and Replacement of Vented Nickel Cadmium
Batteries for Stationary Applications

IEEE-1184, IEEE Guide for Batteries for Uninterruptible Power Supply Systems

IEEE 1491-2012 IEEE Guide for Selection and Use of Battery Monitoring Equipment in Stationary Applications







Typical Battery Banks:

VRLAB 24x12V UPS

VRLAB 20x6V DC

VRLAB 10x12V DC

Vented 60x2V (Every 3-cell)


Vented 120x2V (Every 6-cell)

NiCad 120V DC (Every 4-cell)

NiCad 240V DC (Every 8-cell)

[For the multi-cell monitoring, the last channel can have a different number of cells. Example 87 NiCad cells, set wiring mode to "43", 4-cell per channel, last channel 3 cells. 21x4+3=87]









Inside Battery Cabinet

Variable Battery Number

Build-in

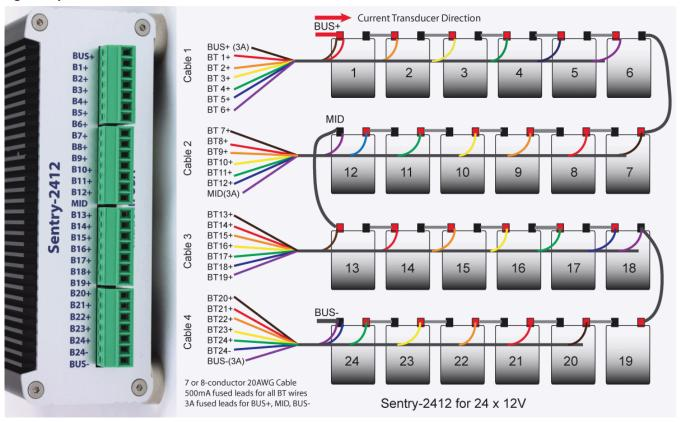
Additional Enclosure



Wiring

Caution: For better Internal Resistance accuracy, the Sentry-2412 unit might be set for 120V applications in factory. Do NOT use a 120V version unit for 150V or higher voltage battery bank.

Wiring Example: 24x12V



Refer to product manual for wiring less than 24 batteries.

In case of odd number, the up/first half has 1 more battery. Example 17 x 12V (9 + 8), the middle point is on #9- post.


Software and Alarm Delivery

Option	Description	Note
Embedded Web Page	Immediate access to battery data/graph with web browser	Included
Battery Analyzer	PC software to manage multiple systems. Email/SMS alarm. Powered by Microsoft® SQL Server® Express database.	FREE
Master-800 Dashboard	Effectively manage multiple remote systems nationwide or worldwide in your private network, without PC software and IT security concerns. Email/SMS alarm.	Master-800 not included
MyBattery Platform	Secured cloud/public platform for unlimited (1,000,000+) sites and batteries. Access data worldwide with smart phone and/or laptop.	FREE Subscription
SCADA	Modbus-TCP, Modbus-RTU, API integration	FREE Technical Support

	Danier Comple			
Power Supply				
Power Input	Powered by battery bank, 100-350VDC input; Maximum Consumption: 5W			
Isolation	1,500VDC@1min to battery string			
Current/Temperature Measurement				
Current Sensor	Support LEM or BatteryDAQ certified current sensor with internal +/-12V power supply (Default range +/- 450A, window size D-35mm) Same sensor is used for ripple current measurement			
Accuracy	0.1% + sensor accuracy			
Temperature Sensors	1 ambient temperature sensor 1 pilot temperature sensor			
Range	Measurement range: -40 to 85°C, Operating range: 5°C to 40°C (41°F to 104°F)			
Accuracy	1 °C			
,	Voltage Measurement			
Channel	Max 24 channels (configurable for less than 24 channels)			
Bus Voltage	Range: 150 – 350V; Accuracy: 0.1% 120V Version: 90 to 150V			
Input Range to Each Channel	+/- 16V for 6V / 12V batteries, Or +/- 20V for 16V batteries			
Accuracy	0.1%			
Input Wiring	1-wire from (+) positive of each battery plus the (-) negative of last battery. 0.5A inline fuses.			
Internal Resistance /Conductance				
Range and Resolution	0 to 30mΩ, 0.01 mΩ resolution			
1-wire mode	Total value of Internal Resistance + Connection Resistance. 3A fuses for BUS+, MID, BUS			
	Communication			

Serial Port	Isolated RS-232C and RS-485 interface				
Protocol and Serial Settings	Modbus-RTU, 9600-8-1-None				
Modbus address	1 to 28, configurable with HMI				
Ethernet	Onboard Ethernet LAN connection to Battery Analyzer or Master-800. Embedded web page displays battery data/graph				
Integration Options	Dry contact alarm outputs Serial port, Modbus-RTU Ethernet, Modbus-TCP Master-800, API				
	Indication and Alarm				
LED indication	Dual-color LEDs for status and alarm state				
Alarm Settings	Bank/Charger Voltage High/Low Ambient/Pilot Temperature High Battery Voltage High/Low Internal Resistance High/Low				
Alarm Outputs	Service Alarm (Normal Close, Voltage-free, 60V 0.1A capacity) Urgent Alarm (Normal Close, Voltage-free, 60V 0.1A capacity)				
Mounting: Strong magnets					

Dimensions



^{*}Specifications subject to change without notice

Ordering Information

Working Voltage Range	Part Number	Typical Applications
150 to 350VDC (Default)	Sentry-2412	24 x 12V, 20 x 12V, 18 x 12V, 17 x 12V 240V Lead Acid 120x2V (every 6 cells) 240V NiCad System (every 8 cells, last channel can have more or less)
90 to 150VDC	Sentry-2412-120	20 x 6V, 18 x 6V, 17 x 6V 10 x 12V, 9 x 12V 120V Lead Acid 60x2V (every 3 cells) 120V NiCad System (every 4 cells, last channel can have more or less)

Each unit includes a full set of plugs, ambient and pilot temperature sensors, IR Leads (3A, x3), and CT cable. Battery Analyzer PC software license is included free of charge.

For 25 to 44 x 12V, 300 – 650V high voltage battery strings, please choose Sentry-4412HV.

Accessories

Part Number	Description	Notes
SCK12T-300A	Current Transducer, D-35mm, +/-450A	Split core CT available CY5-300A, 64mm x 16mm window CY10-300A, 104mm x 40mm window
ТВ-хх	Tab Washers	6mm (default), 8mm/10mm available
TL-250	Sampling leads, QDC 500mA inline fused	¼" (0.250") QDC Special Alkali Resistant leads available for NiCad.
СВ8С-хх	Cable 8-conductor, 20AWG	Estimate length from unit terminal to battery x 4
HMI-GT-02	Touch Screen Display	Service tool, can be used as local display
Master-800	Centralized Web Dashboard	Aggregates data/alarms from multiple remote BMS units.



Hunt Valley, Maryland, USA
TOLL FREE: +1-800-455-8970

TEL: +1-410-337-5233

www.batterydaq.com info@batterydaq.com



Your local contact:



